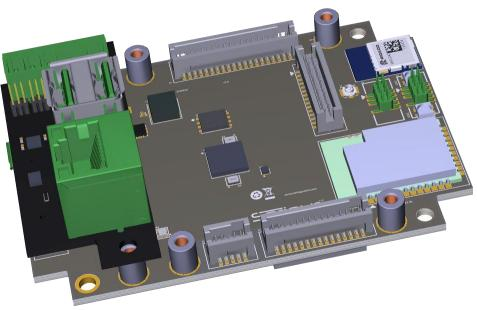




TECHNICAL PRODUCT BRIEF

SCM318 Serious Comms/Control Module & SPM052 Comms Riser Card



SCM318 Concept Rendering with Standard SPM052 Comms Riser Card

DOCUMENT NOTICES

IMPORTANT LEGAL NOTICE

See the latest and complete warranty, licensing and legal information at www.seriousintegrated.com/legal.

Information herein is provided in connection with Serious Integrated, Inc. ("SERIOUS") products.

The products may comprise components designed and manufactured by SERIOUS as well as other vendors. This information may refer to a variety of specifications related to those non-SERIOUS components for informational purposes only, and the user is strongly urged to consult the original manufacturers' data sheets and other documentation for authoritative specifications.

No license under any patents, copyrights, trademarks, or other intellectual property rights is granted or conferred by provision of this information, either expressly, by implication, inducement, estoppel or otherwise.

SERIOUS makes no representations with respect to the accuracy or completeness of the information and may make changes to the information, specifications and product descriptions at any time without notice. Designers should not rely on the absence or characteristics of any features or instructions marked "reserved" or "undefined." SERIOUS reserves these for future definition and shall have no responsibility whatsoever for conflicts or incompatibilities arising from future changes to such features or instructions. SERIOUS products may contain design defects or errors known as errata which may cause the product to deviate from published specifications. Current characterized errata are available upon request.

SERIOUS disclaims any warranties whether express or implied, written, oral, statutory or otherwise relating to the information and its use, including any liability for warranties relating to fitness for a particular purpose, performance, quality, merchantability, or noninfringement of any patent, copyright or other intellectual property right. The user is responsible for determining the suitability of SERIOUS products for the intended application and that applicable specifications are met.

Use of SERIOUS products in automotive, military, aircraft, space, life-saving or life-sustaining applications or in any systems where failure or malfunction may result in personal injury, death or severe property or environmental damage is entirely at the user's risk and the user agrees to defend, indemnify and hold harmless SERIOUS from any and all damages, claims, suits or expenses resulting from such use.

TRADEMARKS AND COPYRIGHTS

The "Serious" name and stylized Serious mark are trademarks of Serious Integrated, Inc. The information herein, unless otherwise indicated, is ©2019 Serious Integrated, Inc.

Third party brands and names are the property of their respective owners.

CONTENTS

Document Notices	2
Important Legal Notice	2
Trademarks and Copyrights	2
Contents	3
Document Information	4
Related Documents	4
SCM318 Documents	
SPM052 Documents	
BT5/802.15.4 Interface Documents SHIPWare and Segger Software	
Renesas RZ/A1L Group User's Manual: Hardware	
Change History and Applicable Products	7
Document Conventions	7
Introduction	8
Usage Models	9
Usage Model 1: Complete System Comms/Control Building Block	
Usage Model 2: Off the Shelf Comms/Control, & Graphic/Touch HMI	
Usage Model 3: Intellegent Remote Machine Sensor/Control	
Usage Model 4: IoT Gateway + Bluetooth Local Network	
Hardware Overview	
Riser/Daughter Cards and HMI Expansion	
Software Overview	
A Complete No-Cost Commercial Embedded Software Environment	
Commercial Grade Dev Tools	
Serious + Segger Firmware Platform	
Production Line Tools	
SCM Development Engagement Model	
IoT and Cloud Capabilities	
Development Kits	
Related Products	
SPM052 Comms Riser Card	20
SCM208 Comms/Control Module	21
SIMx52 and SIMx62 Gen5 Serious Integrated HMI Modules (SIMs)	
Additional Information	

DOCUMENT INFORMATION

RELATED DOCUMENTS

This document is the *Technical Product Brief (TPB)* for the SCM318 family of Serious Comms/Control Modules and associated SPM052 Comms Riser Card, and can be (re)downloaded from the <u>mySerious.com</u> portal by registered users as well as by unregistered uses from the <u>SCM318 home page</u>.

The Technical Product Brief (TPB) is a high-level document focused on understanding the principles and applications of using and ordering the product, including:

- Hardware and Software Overviews
- Related products
- Order codes
- Usage models
- Dev kits

The TPB should be used in conjunction with the following other documents:

SCM318 DOCUMENTS

SCM318 TECHNICAL REFERENCE MANUAL (TRM)

The Technical Reference Manual (TRM) for the SCM318 family is focused on information necessary to the software, hardware, and systems engineer to integrate and use the features of the SCM318, including:

- Hardware and Software Overviews
- Getting Started
- Detailed hardware feature-by-feature
- Environmental limitations (operating temp etc.)
- DC/AC characteristics
- Physical characteristics (weight etc.)
- Connector summaries
- Port-by-port and signal by signal mappings (SCMs only)

The TRM can be downloaded from the <u>mySerious.com</u> portal by registered users.

SCM318 SCHEMATICS (SCH)

Schematics in PDF format for the SCM318 are available under Non-Disclosure Agreement (NDA) from *Serious*, and, when executed, available for download at the <u>mySerious.com</u> portal.

The TRM, TPB, and MDP are sufficient for most systems designers to integrate the SCM318 into their systems as well as create add-on expansion boards and products.

SCM318 MECHANICAL DESIGN PACKAGE (MDP)

The Mechanical Design Package (MDP) is a .zip file downloadable from the <u>mySerious.com</u> portal by registered users and contains information for the Mechanical Engineer and PCB/Electrical Engineer:

- 2D dimensional drawings and 3D STEP files of the SCM318, SPM052, and template riser and daughter cards
- Altium projects for blank riser/daughter cards for designers to create their own custom expansion boards

SPM052 DOCUMENTS

The optional <u>SPM052 Comms Riser Card</u> is described in a similar series of documents:

SPM052 TECHNICAL REFERENCE MANUAL (TRM)

The *SPM052 Technical Reference Manual (TRM)* describes the <u>SPM052 Comms Riser Card</u> in detail and is available for download at the <u>mySerious.com</u> portal.

SPM052 SCHEMATICS (SCH)

The *SPM052 Comms Riser Card Schematics (SCH)* are available for download at the <u>mySerious.com</u> portal.

SPM052 MECHANICAL DESIGN PACKAGE (MDP)

The *SPM052 Comms Riser Card Mechanical Design Package (MDP)* in included with the <u>SCM318</u> <u>Mechanical Design Package (MDP)</u> and is available for download at the <u>mySerious.com</u> portal.

BT5/802.15.4 INTERFACE DOCUMENTS

NORDIC NRF52840 CHIPSET

Detailed documentation on the Nordic nRF52840 chipset can be found on the Nordic website.

RIGADO BMD340 CERTIFIED MODULE

The <u>Rigado BMD340</u> module, featuring the Nordic nRF52840 chipset, comes with additional software and capabilities documented on the Rigado website.

SHIPWARE AND SEGGER SOFTWARE

Downloads of Serious SHIPWare and Segger software are available for download at the <u>mySerious.com</u> portal for registered users. Documentation for these packages is a combination of the Segger documentation contained in the download as well as the <u>Serious technical documentation</u> <u>wiki</u>.

RENESAS RZ/A1L GROUP USER'S MANUAL: HARDWARE

The Renesas RZ/A1L User's Manual: Hardware (document <u>R01UH0437EJ0400</u> or later) contains registerby- register descriptions of the RZ/A1L MCU.

CHANGE HISTORY AND APPLICABLE PRODUCTS

The following table summarizes major changes to this document and the applicable versions of the product corresponding to this document:

Doc	Date	For HW	Major
Version		Versions	Changes
В0	07-Jan-19	1.0	 Improved Related Documents, adding SPM052, Rigado, Renesas, and Nordic links Removed order codes – now in TRM Added Dev Kit section Public non-confidential release Merged SPM052 content

DOCUMENT CONVENTIONS

This symbol indicates an advanced tip for hardware or software designers to extract interesting or unique

value from the Serious Integrated Module.



Pay special attention to this note – items especially subject to change, or related to compatibility, functionality, and usage.



WARNING: You can damage your board, damage attached systems, overheat or cause things to catch fire if you do not heed these warnings.

-

Notes with this symbol are related to license and associated legal issues you need to understand to use this software. We're big believers in honoring license agreements, so please help the industry by respecting intellectual property ownership.



Some hardware features may be preconfigured or permanently reserved for use by the <u>SHIPEngine</u> software (the GUI management engine component of the <u>Serious Human Interface™ Platform</u>). Notes with this symbol indicate where the module comes pre-configured or uses these resources.

INTRODUCTION

The SCM318 family of *Serious Communications/Control Modules (SCMs)* is a series of off-the-shelf, high performance, highly configurable and intelligent industrial electronics modules

These modules are designed for use by Original Equipment Manufacturers (OEMs) to add sophisticated IT, IoT, and industrial/factory network connectivity as well as potentially replace custom system control subsystems.

The SCM318 family is powered by the <u>Renesas RZ/A1L</u> (or <u>Renesas RZ/A1LC</u>) MCU: a cost optimized, high performance Cortex A9-based embedded processor with 2MB of on-board RAM for program and data storage. This MCU is supported by the full SHIPWare software load, including complete, pre-licensed, Segger embOS, emFile, emUSB, and emTCP/IP stacks. This complete set of enabling software and firmware enables OEMs to develop in C using the Segger Embedded Studio for ARM tools, deploying powerful custom communications bridges, applications, and even machine control algorithms.

Various product/feature options (aka "variants") of the family are available with optional features such as WiFi, Bluetooth, Ethernet, RS422/485, onboard Flash memory storage, and more.

The SCM318 can be used stand alone as the central communications and/or control hub of an industrial, medical, or commercial product. It can also directly dock (board-to-board) into the upcoming 5th generation HMI modules from *Serious*, including the SIMx52 families (e.g. SIM152, SIM252, SIM352, SIM552) and the SIMx62 families (e.g. SIM362, SIM562, SIM862).

The SCM318 family also supports a customer-designed/manufactured daughtercard for access and expansion to GPIO, including the ability to add a PoE power supply to the Ethernet connection, I2C, SPI, UART, and much more.

There are numerous other Serious HMI and Communications modules available: for a complete list see <u>www.seriousintegrated.com/SCMs</u> and <u>www.seriousintegrated.com/SIMs</u> respectively.

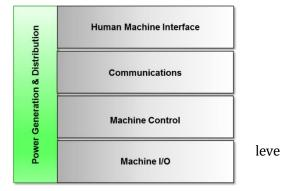
USAGE MODELS

Most OEM systems architectures can be represented as a functional stack with four layered ingredients:

- The Human Machine Interface, traditionally lights and buttons, and now moving to intelligent graphic/touch LCD panels,
- A communications hub handling all communications between the HMI and machine as well as externally to the cloud and industrial/enterprise networks,
- Intelligent machine control, including sequencing and safety algorithms for monitoring and controlling the low-

l machine I/O, and,

• Low-level machine I/O, including actuators, sensors, and controls that affect the physical operation of the system.



Alongside these four ingredients is the power generation and distribution system, often 12, 18, or 24VDC supplied initially by 110/220VAC wall power.

Serious Integrated Modules (SIMs) are off-the-shelf complete solutions to the HMI front panel, including no-cost rapid GUI development tools and software by *Serious* — the Serious Human Interface[™] Platform (SHIP). SHIP is not a traditional low-level C-based programming environment, but rather a high level rapid user experience (UX) development system that abstracts the designer from the complexity of developing modern UX solutions. There is no faster and more effective way to develop, deploy, maintain, and evolve a scalable front panel HMI solution than with SIMs and SHIP enabling technologies.

<u>Serious Communications Modules (SCMs)</u> are off-the-shelf hardware solutions to the communications (and optionally control) layer(s) of the stack. The software on SCMs is designed to be highly tuned to the OEM's specific system and communications needs, and traditional C-based development supported by *Serious* reference software and third-party partner software infrastructure, such as complete software stacks from <u>Segger</u>, make software development for SCMs far easier than ground-up custom OEM designs.

Serious Unified Modules (SUMs) combine the two ingredients of a SIM and SCM into a single costoptimized solution. While retaining the flexibility and power of the independent programming environments, sharing various electronic elements, such as power supplies, provides cost savings albeit without the mix-and-match flexibility of independently selected and paired SIMs and SCMs.

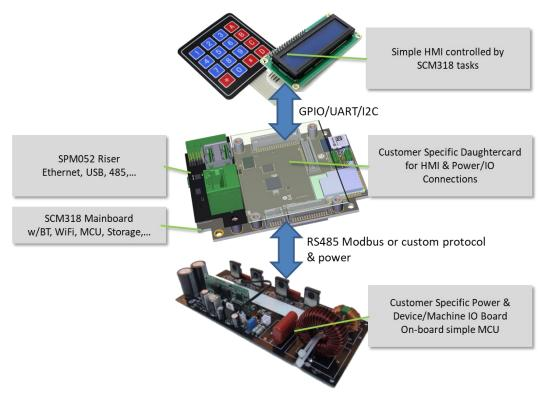
All SCM318 variants (aka family members) are designed to take power from an external power source, often an industrial network or in-chassis power supply and convert it down to the voltages required by the hardware. If a PoE power supply daughtercard is added to the SCM318, it can extract 802.3af PoE or 802.3at PoE+ power from the Ethernet input (if present). The daughtercard can be designed to determine which power supply "wins" if both are present.

You control all the software on the SCM318's on-board MCU — forwarding, translating, and filtering the GUI data and any other data between the HMI and your network and between different networks as well as any additional algorithms and system control. For example, you can implement an IoT connector in order to

monitor and control your machine from an internet-based control panel. In this case, messages from the cloud, received via the WiFi module on the SCM318 into the RZ/A1L MCU, can then be manipulated into control and status requests to the in-chassis machine.

USAGE MODEL 1: COMPLETE SYSTEM COMMS/CONTROL BUILDING BLOCK

In this usage model the SCM318 replaces the high end and custom systems control and comms subsystem in a typical embedded design with an off-the-shelf "embedded app ready" module. Typically, the custom I/O and power system is retained as a semi-intelligent stand-alone building block communicating with the SCM318.



In this configuration, the Power/IO board is commonly co-located with the various wiring harnesses, sensors, and actuators of the machine or product as well as the power input to the chassis. The goal in this topology is to minimize the amount of software in the power/IO subsystem so it can be highly maintainable and sustainable without significant evolution unless the physical capabilities of the product are changed dramatically. The MCU on the Power/IO board can be an inexpensive 8/16 or 32-bit MCU with only a few hundred lines of code, running a super-loop with basic safety/machine state interlocks and polling inputs, controlling outputs, minimally processing/translating sensor data, and providing a simple communications I/O status/control to the "brain" of the system above it – in this case the SCM318. Modbus over RS485 half-duplex/point-to-point is very common as an interconnect, as the Modbus slave stack is only a few hundred lines of easily available code (www.freemodbus.org) and the RS485 connection is highly robust and noise immune.

The "HMI" in this case is a simple membrane keypad and 2x16 UART/I2C driven display module – inexpensive and very pervasive in legacy equipment that has not made the jump to graphic/touch HMI systems. A very simple custom daughtercard on the SCM318 can provide the connectors and ESD

protection to attach the keypad and display from a hardware perspective. Typically, the SCM318 would be located near the display/keypad around the front panel of the product. A simple software task on the SCM318 would poll the keypad, including debounce and repeat mechanisms, and generate key up/down "events" delivered to the main application task. Similarly, another task might take messages as inputs and deliver them to the LCD module – a "display manager" task. These software algorithms may already exist an existing custom control module and can easily be migrated into the SCM318's application/task framework.

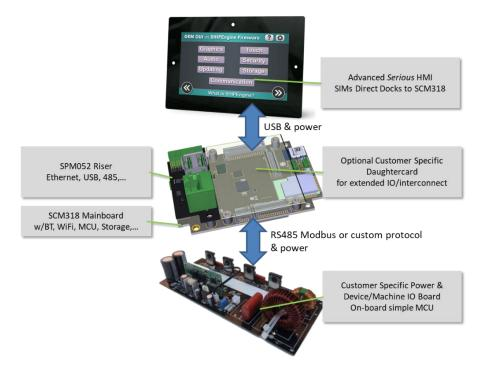
Of course, the SCM318 is in the middle of the whole system, managing the HMI I/O upwards, controlling and monitoring the Power and I/O downwards, communicating externally via WiFi/Ethernet/BT/485/CAN including possibly an on-board web server or MQTT IoT stack or custom or industry standard protocols such as BACNet or Ethernet/IP. The whole product "state machine" of control and status can be operated on the SCM318 as a task.

This topology is highly scalable and sustainable – various Power/IO systems can be swapped out for different types of end products and can even self-identify to the SCM318 software for unified SCM318 software loads across numerous OEM products. The SCM318's communication capabilities can be selectively enabled depending on the end product's positioning and price point.

And... the HMI can scale from the simple type shown all the way to the next usage model: complementing a Serious Integrated HMI Module.

USAGE MODEL 2: OFF THE SHELF COMMS/CONTROL, & GRAPHIC/TOUCH HMI

Similar to the prior usage model, the SCM318 is the comms and control center of the embedded system, with a distributed Power and IO subsystem connected via, in this example, robust differential RS485.



The simple but powerful replacement of the custom membrane keypad and LCD segment display with an off the shelf Serious Integrated HMI Module (SIM) now makes the OEM product modernized with graphic/touch display. All the software to communicate over the dedicated 480mbps USB connection between the two systems is included with both platforms – the *SHIPBridge* protocol ensures efficient and fast data exchange as well as over-the-wire access to each other's file systems and firmware updates. Often, the software written for the SCM318 can remain unchanged as the HMI platform is swapped between small, cost effective HMIs such as the 4.3" SIM252 all the way up to the video-playback-capable 10.1" SIM862. This provides a high degree of flexibility in your product line for different sizes of LCD and corresponding cost structures, even though different HMI platforms have often very different MCUs and architectures – without changing your system controller and communications infrastructure.

USAGE MODEL 3: INTELLEGENT REMOTE MACHINE SENSOR/CONTROL

There are many applications where no stand-alone HMI or extensive IO is required. For example, you may want to retrofit older factory machinery or legacy equipment with sensors and potentially some degree of control that can be accessed remotely from the cloud. Numerous business models have appeared over the past decade of companies offering products and services to "instrument" legacy control systems and equipment, bring the data to the cloud, and analyze it for use in optimizing the factory or process.

The SCM318 is an excellent building block for this usage model. With a simple custom daughtercard with the appropriate sensor interfaces, power adaptation, and connectors and the associated software tasks in the SCM318 operating environment, the data can be gathered and delivered by WiFi or Ethernet or RS485 back to gateway, server, or through the network directly to a cloud server.

Extending this concept, you could even add a 4G low bandwidth data radio to the daughtercard, providing true remote data gathering without the need for a local network with internet access.

USAGE MODEL 4: IOT GATEWAY + BLUETOOTH LOCAL NETWORK

You may have, potentially, a collection of equipment or "nodes" within your target environment that all need to be somehow cloud (IoT) connected. Rather than equip each node, or "thing", with all the stacks and capabilities to talk directly to the cloud, the SCM318 enables the capability to create a local network for your "things" and act as a singular gateway to the cloud.

For example, imagine you have a collection of industrial kitchen equipment. Each piece of equipment could have an SCM318, with or without HMI, acting as the main system controller. One of the pieces of equipment, or even a dedicated stand-alone "gateway box" could have an SCM318 with a 4G data uplink. The Bluetooth modules in each SCM318 (based on the Nordic nRF52840 chipset) support full TCP/IP based mesh networking. A powerful but simple mesh network can be created between all the various pieces of equipment, and the one SCM318 with the uplink capability can act as the gateway to the cloud.

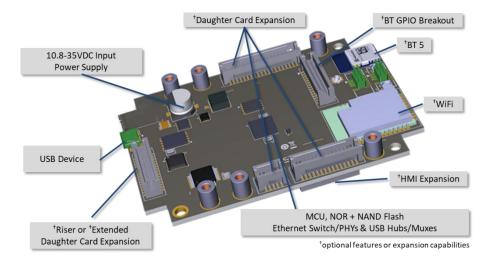
Similarly, a modern conference room environmental control system could have an SCM318 with HMI acting as the wall control panel for the room. An RS485 link or Ethernet uplink to BACNet (for building control), DALI (for wired lighting control) as well as WiFi or Ethernet for central server communications can all be deployed on the SCM318 to link the room to the various building control systems. Similar to the previous

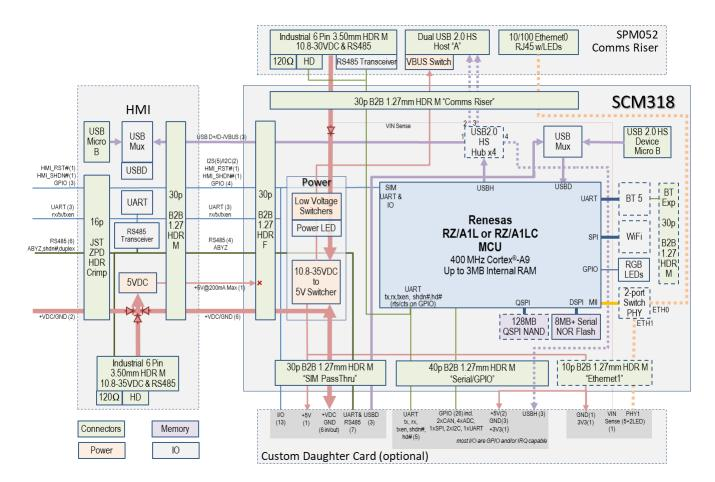
example, the Bluetooth mesh-networking capability of the Nordic nRF52 chipset can be employed for a room-local network controlling lighting, blinds, projection screens, as well as sampling temperature and motion sensors mounted throughout the room. Additional headless SCM318s could be used to empower motor-driven screens and blinds or other equipment in the room, also networked via Bluetooth for example.

HARDWARE OVERVIEW

The SCM318 is a small single board off-the-shelf industrialstrength module with processor, memory, I/O, power supplies, and wireless and wired networking all built-in.

The system-level architecture of the SCM318 platform, shown below, exposes the power of the Renesas RZ/A1L MCU with extensive expandability and accessibility of the MCU I/O:





The SCM318 family has numerous members, or "variants". Dashed lines in the figure above indicate variant- dependent options and optional accessories. Depending on the variant, the SCM318 has combinations of the following features:

Powerful ARM Processor & Memory System

- 400MHz ARM Cortex-A9 Renesas <u>RZ/A1LC</u> or <u>RZ/A1L</u> MCU with up to 3MB on-chip RAM
- 8MB Dual SPI Serial NOR Flash for build-in <u>SHIPv5 Boot System</u> code and user application storage
- 128MB QSPI NAND Flash for file and data non-volatile storage (<u>Segger emFile</u> File System stacks included)

WiFi & Bluetooth Wireless

- 802.11bgn 2.4GHz WiFi via an Atmel <u>ATWILC1000</u> (or similar) certified module
- Bluetooth 5 & 802.15.4 (Zigbee/Thread Mesh) simultaneous dual radio certified module (<u>Rigado BMD340</u> or similar) with the <u>Nordic nRF52840</u> chipset

Ethernet

- Primary port on the Comms Header, normally delivered via the SPM052 Comms Riser Card as an RJ45 jack
- Secondary switched Ethernet port on the Ethernet Expansion Header for off-board addition of magnetics & jack with optional PoE

Serial & Industrial Networking

- 2/4-wire half/full duplex RS485/RS422 with on-board termination option
- 2xCAN and LIN MCU ports exposed for off-board transceiver/network connectivity
- Numerous UART, SPI, I2C MCU ports exposed for off-board connectivity options

USB

- USB device port for programming, updates, and PC connectivity, with secondary override input on SIM Passthru Header
- Up to 4 USB Host outputs, including two USB Host A connectors on the SPM052 Comms Riser Card

Extensible

- 40-pin board-to-board Serial Header (GPIO, ADC, I2C, SPI, UART, etc.) for custom daughtercard expansion
- 30-pin board-to-board **Bluetooth Expansion Header** exposing numerous BT chipset signals
- 30-pin board-to-board Comms Header, including Ethernet, dual USB Host, and UART+transceiver control signals normally populated with the SPM052 Comms Riser Card
- 10-pin board-to-board Ethernet Expansion Header, for 2nd switched Ethernet port expansion and PoE options
- 30-pin board-to-board HMI Header, including direct dock option to Gen5 SIMx52 and SIMx62 families

Robust Operating Environment

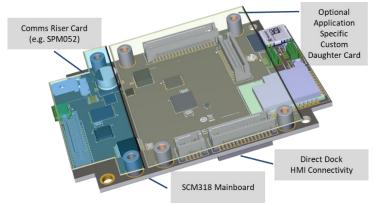
- 10.8-35VDC wide input power supply
- -40 to +85C operation

The 30-pin **Comms Header** comes pre-populated on many variants with the **SPM052 Comms Riser** Card, which exposes USB, Ethernet, Power, and RS485 industrial networking connectivity.

For a complete list of available communications/control modules (SCMs) and Serious Integrated HMI Modules (SIMs), see <u>www.seriousintegrated.com/SCMs</u> and <u>www.seriousintegrated.com/SIMs</u> respectively.

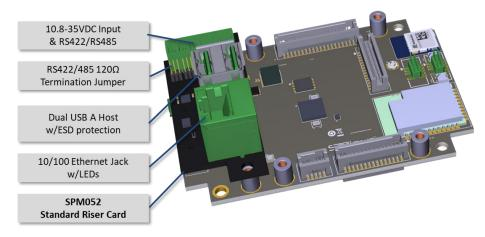
RISER/DAUGHTER CARDS AND HMI EXPANSION

While the SCM318 mainboard can be used stand-alone in many applications, an optional Riser Card, Daughter Card, or HMI Module can be directly attached to the board to extend and complement the capabilities the module.



SCM318 with Optional Riser/Daughter Card(s) and HMI Connectivity

Included with most variants of the SCM318 is the <u>SPM052 Standard Comms Riser</u> card, with the following capabilities:



SCM318 with Standard SPM052 Comms Riser Card

An application specific daughter card can be put adjacent to the SPM052. The SPM052 could be substituted with an alternate implementation (for example, with a PoE+ power supply and RJ45 only). Or, as an option, a single application-specific daughter card can be designed to span the all four connectors (i.e. the whole width of the SCM318) and incorporate both the comms/riser and daughter card functionality all in one PCB.

SOFTWARE OVERVIEW

A COMPLETE NO-COST COMMERCIAL EMBEDDED SOFTWARE ENVIRONMENT

You can waste months porting an OS and developing the board support package, drivers, basic support utilities and communication protocol stacks — even before writing the first line of real application code. Using "free" software stacks can lead you down of path with minimal support and a hodgepodge of building blocks constant requiring attention.

Serious gives you a complete, no-cost, commercially supported development environment, including tools and software, to enable you to focus on your communications and control software, not the infrastructure. We call it Leveraged Embedded.

COMMERCIAL GRADE DEV TOOLS

Every ARM-based SCM Development Kit comes with an unlocked, single seat commercial license to <u>Segger Embedded Studio</u>, enabling powerful cross-platform C development and debugging for your SCM projects. All Serious example projects come pre-engineered out-of-the-box for Segger Embedded Studio.

SERIOUS + SEGGER FIRMWARE PLATFORM

Every SCM also comes with *Serious* "SHIPWare" – a full commercially supported set of code and firmware on which you can build powerful control and communications applications, leveraging all the features of your module. SHIPWare includes:

- Segger OS and Stacks
- *Serious* frameworks and infrastructure, including the <u>SHIPv5 Boot System</u> with firmware update management
- Drivers and high-level abstractions for on-board peripherals, including UART, SPI, I2C, WiFi, Ethernet, FLASH storage, and more.

From Segger, the following no-cost, pre-licensed, pre-ported and fully supported linkable object libraries are included:

- <u>Segger embOS</u> RTOS kernel, pre-ported and optimized for the platform
- <u>Segger emFile</u> file system, including FAT and embedded file system support with journaling, and all the necessary drivers pre-integrated for the platform
- <u>Segger emUSB-Device</u> USB device/host stacks with various classes, and pre-integrated for the peripherals
- <u>Segger emTCP/IP</u> and TLS/SSL security stacks (including DHCP, web server, ftp, and more), pre- integrated with the WiFi and Ethernet peripherals
- Segger <u>MQTT</u> and <u>CoAP</u> stacks for IoT data connectivity
- <u>Segger emCrypt</u>, the foundational NIST-validated security you need for IoT and device connectivity

This OS and stack implementation is fully supported by *Serious* and is production-licensed for one copy per *Serious* module purchased – there are no additional required fees or licensing to use the Segger object software with the SCM. Source code and Segger-direct support is available as an upgrade from Segger with a discount for *Serious* customers.

In addition to these ingredients, SHIPWare includes numerous application level frameworks, drivers, and example code for developing a communicating and controlling application, including heap and buffer management, the <u>SHIPBridge device and host protocol stacks</u> for communicating with the HMI. This software is provided in source code format and is fully supported by the Serious team.

PRODUCTION LINE TOOLS

Out of the box, the SCM also includes the <u>SHIPv5 Boot System</u>, including pre-installed boot-strap and bootloader applications enabling you to install and commission your custom embedded application on the board on the production line using the no-cost SHIPCrane tools or even over-the-air/wire.

SCM DEVELOPMENT ENGAGEMENT MODEL

There is no cost or royalty for the out-of-the-box software/firmware for Serious Comms/Control Modules (SCMs). However, getting access to this software and firmware for initial development with SCMs often involves a one-time "kickstart" engagement with our Services team to ensure a smooth first project experience. Once you've been through this initial process, ongoing support (including new revisions of firmware and access to new SCMs) is available at a nominal charge through an annual maintenance and support contract. <u>Contact Serious</u> for details.

IOT AND CLOUD CAPABILITIES

Serious can help you extend your SCM318 to a fully cloud-connected, dashboard-enabled IoT device. We can fully engineer your cloud dashboard, provisioning, security, and even over-the-air/wire push updates and firmware management. In addition, we can manage your ongoing cloud presence, including 24/7 support and customized brand portals. Contact *Serious* for details.

DEVELOPMENT KITS

The SCM318 Development Kit (order code SCM318-A00-SJL-01), includes the following hardware and mechanical components:

- SCM318-A00 full featured module
- SPM052-A00 full featured SPM052 Comms Riser Card
- Example WiFi patch antenna
- Mounting screws and Torx wrench
- <u>Segger J-Link Lite ARM</u> debugger with cable adapters
- 110/220VAC wall adapter for lab use, with barrel jack adapter and sample industrial networking plug
- USB A to Micro B cable

In addition, each development kit purchase includes one seat of fully licensed and unlocked <u>Segger</u> <u>Embedded</u> <u>Studio</u> development tools, an \$1,848.00 value.

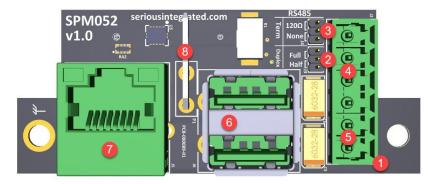
The SCM318 included in the development kit is identical to the production SCM318-A00, and includes a full object library license for the unit for the <u>Serious + Segger Firmware Platform</u>.

RELATED PRODUCTS

SPM052 COMMS RISER CARD

Depending on the <u>order code</u> the SCM318 may or may not come pre-assembled with the Standard SPM052 Comms Riser Card. Designers building their own daughtercards may use SCM318 products without this riser card and duplicate (or not) the SPM052's functionality on their card.

The SPM052 Comms Riser Card takes signals from the 30-pin Comms Riser Header and, with some conditioning, logic, and transceivers, exposes the following:



Interface	Connector	Description		
RS822/485	 6-pin 3.5mm Industrial Header 	 Ø Half/Full Duplex (jumper selectable) Ø 120Ω termination (jumper selectable) Ø 2 or 4-wire with Ø power input 		
USB 2.0 High Speed Host	o Dual USB 2.0 A	 Dual Embedded Hosts Independent VBUS control can power small peripherals 		
10/100 Ethernet	🛛 RJ45 with Dual LEDs	 Standard Primary Ethernet Connection Non PoE 		
Chassis Ground	8 Spade Lug	Chassis ground wire harness connection		

The SPM052 directly docks with ^(a) two vibration resistant screws (one of which delivers chassis ground down to the SCM) and ^(b) a 30-pin board-to-board header into the SCM308.





For more information on the SPM052, consult the related <u>SPM052 Documents</u>. The order codes and pairing of SPM052 to SCM318s are contained in the <u>SPM052 Technical Reference Manual (TRM)</u>.

| From ideation to fabrication

SCM208 COMMS/CONTROL MODULE

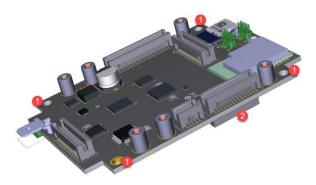
The prior generation of Serious Comms/Control Modules, the <u>SCM208</u>, has similar variant and price points as the SCM318 but with generally fewer capabilities as summarized here:

	SCM318		SCM208	
Processor/Memory				
Processor	400MHz ARM		240MHz ARM Cortex-M4	
Frequency/Core	Cortex-A9			
Processor Flash/RAM	0MB/2 or 3MB		3MB/640kB	
Off-chip Boot/App	16MB DSPI NOR		0 (Uses 3MB Internal Flash)	
Storage				
File System Storage	128MB QSPI NAND		2GB e.MMC	
Wireless				
WiFi 802.11bgn		802.11bgn QCA4002		
Disasta ath	QCA4004	2040		
Bluetooth	BT5 w/Thread nRF5	2840	BT5 nRF52832	
Ethernet				
Primary	11		1 w/SPM208 & wire harness	
Secondary Switched Port	13		none	
Serial & Industrial Netwo				
RS485/422	Up to 3 $(1^1 + 2^2)$		1x on board	
RS232	Up to 3 ²		On board; shared w/RS4xx	
CAN	Up to 2 ³		1x only; on board	
LIN	1 ³		n/a	
UART, SPI, I2C	Many ²		1x UART/I2C on ethernet	
			expansion harness	
USB				
USB 2.0 High Speed	1x USB Micro B		1x USB Micro B	
Device		n SIM Passthru Header		
USB 2.0 High Speed	Up to 4 (2 ¹ + 1 ³ +		none	
Host	1 ⁴)			
Extensible				
Serial Expansion	40-pin board-to-board Serial Header (GPIO,		1x UART/SPI/I2C + GPIO on 16-pin	
	ADC, I2C, SPI, UART, e		harness 1x UART/I2C on 10-pin	
2512 5	daughtercard expansi		ethernet harness	
GPIO Expansion	-	rd Serial Header has	Minimal on 16-pin and 10-pin	
	many MCU	rupts and corial ports	harnesses	
Bluetooth Expansion	GPIOs, including interrupts and serial ports 30-pin board-to-board Bluetooth Expansion		none	
Directootii Expansion	Header		none	
	exposing numerous B	T chipset signals		
Ethernet Expansion	Primary on SPM052 Comms Header		Single via SPM208 card/harness	
-	Switched 2nd port on 10-pin Ethernet Header			
HMI Expansion	30-pin board-to-board HMI		60-pin board-to-board HMI	
	Header UART & High Speed USBGen5 SIMx52 and SIMx62 families from 3.5"		Header UART & SPI only	
HMI Direct Dock			Gen3 & 4 SIM families, incl.	
to 10.1" and beyond			SIM115/231/535/243/543	
Operating Environment				
Temperature Range	-40 to +85C		-40 to +85C	
Voltage Input Range	10.8 to 35VDC		9 to 25VDC	
¹ via SPM052 Standard SPM052 or custom Comms Riser		³ via custom daughtercard		
	² via custom comms riser and/or daughtercard		⁴ via HMI header	

SIMX52 AND SIMX62 GEN5 SERIOUS INTEGRATED HMI MODULES (SIMS)

Designers can interconnect their HMI subsystem into the SCM318 in a variety of ways. Using the off-the-shelf Serious Integrated HMI Modules (SIMs), the SCM318 can directly dock into and communicate with a modern graphic/touch panel forming an even more compelling combined system building block.

All standard variants of the SCM318 family have 2 4 corner holes for mounting screws as well as 2 a 2x15-pin board-toboard HMI Header on the bottom side of the board for direct docking to 5th Generation SIMs such as the SIMx52 and SIMx62 family.



ADDITIONAL INFORMATION

Most <u>Related Documents</u> and downloads for the SCM318 as well as related <u>SPM052 Documents</u> are found at the <u>mySerious.com</u> portal.

Order codes for the SCM318 and SPM052 are contained in the <u>SCM318 Technical Reference Manual (TRM)</u> and <u>SPM052 Technical Reference Manual (TRM)</u> respectively.

For technical assistance with the SCM318 and related products:

- Contact a <u>Serious manufacturers' representative</u>
- Contact a <u>Serious authorized distributor</u>
- Visit the technical documentation zone at <u>www.seriousintegrated.com/docs</u>
- Visit <u>mySerious.com</u>
- <u>Contact Serious</u> directly